

DEC DEC 1 2






DEC DEC 3






DEC DEC 5



December 2 December 1 Today's Scripture: Today's Scripture: Psalm 19 and Hebrews 1 Genesis 1-2 | Read along in The Jesus Storybook Bible | | Read along in The Jesus Storybook Bible | "The Story and The Song" (pg. 12-17) "The Song of Creation" (pg. 18-27) December 4 December 3 Today's Scripture: Today's Scripture: Genesis 6-9 Genesis 3 Read along in The Jesus Storybook Bible | Read along in The Jesus Storybook Bible "A New Beginning" (pg. 38-47) "The Terrible Lie" (pg. 28-37) December 6 December 5 Today's Scripture Today's Scripture: Genesis 12-21 Genesis 11 Read along in The Jesus Storybook Bible Read along in The Jesus Storybook Bible "Son of Laughter" (pg. 56-61) "A Giant Staircase to Heaven" (pg.48-55)




DEC DEC 7





DEC DEC 9 10





DEC DEC 11 12




December 8 Today's Scripture: Genesis 29-30 Read along in The Jesus Storybook Bible "The Girl no One Wanted" (pg. 70-75) December 10 Today's Scripture: Exodus 3-13 Read along in The Jesus Storybook Bible | "God to the Rescue!" (pg. 84-91) December 12 Today's Scripture: Exodus 16-17, 19-40 Read along in The Jesus Storybook Bible "Ten Ways to be Perfect" (pg. 100-107)

December 7 Today's Scripture: Genesis 22 Read along in The Jesus Storybook Bible "The Present" (pg. 62-69) December 9 Today's Scripture: Genesis 37-46 Read along in The Jesus Storybook Bible "The Forgiving Prince" (pg. 76-83) December 11 Today's Scripture: Exodus 14-15 Read along in The Jesus Storybook Bible "God Makes a Way" (pg. 92-99)



DEC DEC 13 14





DEC DEC 15 16





DEC DEC 17 18



December 14

Today's Scripture: 1 Samuel 16

Read along in The Jesus Storybook Bible "The Teeny Weenie... True King" (pg. 116-121)

December 16

Today's Scripture: Psalm 51, 2 Samuel 7; paraphrase of Psalm 23

|Read along in The Jesus Storybook Bible | "The Good Shepherd" (pg. 130-135)

December 18

Today's Scripture:

Isaiah 9, 11, 40, 50, 53, 55, 60

Read along in The Jesus Storybook Bible "Operation 'No More Tears!'" (pg. 144-151 December 13

Today's Scripture: Joshua 3 and 6

Read along in The Jesus Storybook Bible "The Warrior Leader" (pg. 108-115)

December 15

Today's Scripture: 1 Samuel 17

|Read along in The Jesus Storybook Bible | "The Young Hero and the Horrible Giant" (pg. 122-129)

December 17


Today's Scripture: 2 Kings 5

Read along in The Jesus Storybook Bible "A little Servant Girl and the Proud General" (pg. 136-143)




DEC DEC 19 20





DEC DEC 21 22





DEC DEC 23 24



December 20

Today's Scripture:

Jonah 1-4; Hebrews 1:1-2

Read along in The Jesus Storybook Bible "God's Messenger" (pg. 160-169)

December 22

Today's Scripture: Luke 1-2

Read along in The Jesus Storybook Bible "He's Here!" (pg. 176-183)

December 24

Today's Scripture:

Matthew 2

Read along in The Jesus Storybook Bible "The King of all Kings" (pg. 192-199) December 19

Today's Scripture: Daniel 6

Read along in The Jesus Storybook Bible "Daniel and the Scary Sleepover" (pg. 152-159)

December 21

Today's Scrípture: Nehemíah 8-10, Malachí 1, 3_| and 4, Ezra 7

Read along in The Jesus Storybook Bible "Get Ready!" (pg. 170-175)

December 23

Today's Scripture: Luke 2

Read along in The Jesus Storybook Bible "The Light of the Whole World" (pg. 184-191)

Countdown to Christmas with Advent Bible Verses and Readings from: The Jesus Storybook Bible.

Here are the basic instructions for creating and displaying your advent Scripture cards. We hope you have fun with this project!

PRINT THE CARDS

You'll want to start by printing the countdown graphics. Use the best color printer and the best paper that is available to you. The photos go on one side, and the Scriptures and readings are on the back so you will want to print double-sided, or feed your paper separately into your printer and print each page one-by-one. (If you're not accustomed to printing double-sided, you may want to test this first with your black-and-white printing settings so as to save your color cartridge).

2. CUT THE CARDS

The printables have square cutting lines around the images to guide you as you cut with a paper cutter or scissors. If you'd like you can also laminate the cards either before or after you cut them for longer durability. This is a good idea if you plan to use these year after year each Christmas!

3. DISPLAY YOUR CARDS


There are so many options for how to display your advent Scripture cards each day as you count down to Christmas! Here are four simple ideas:

- Turn your cards into ornaments! You can punch a hole at the top of each card and hang them on your Christmas tree, or create a mini-tree to feature these images and scriptures on their own.
- Create a clothes-line display of the cards. Grab some ribbon or baker's twin and clothespins to hang the advent pieces across a mirror, a picture frame, or mantle.
- Place the cards in a pocket chart or other clear-type display. You can often find these at teacher supply stores.
- 4) Hang them from a Christmas-card holder or other type of display that you can find at retail.

4. SHARE YOUR CREATIONS

We'd love to see how you display your cards. Upload your photos on Instagram, Twitter, or Pinterest with hashtag #JesusStorybookAdvent and we will try to like, retweet, and re-pin your images to the FaithGateway and Zonderkidz social media accounts. We can't wait to hear your stories and see your creative ideas for displays!

SPECIAL OFFER for our Advent Calendar Participants! SAVE NOW on The Jesus Storybook Bible!



Learn More!

Copyright information:

Used by permission. Distribution of this PDF from your own website is forbidden. Resale is prohibited, as is editing, altering or transforming the document in any way. Copies are permissible. We'd love for you to share this with friends and family – please send them to FaithGateway.com to access their copy of this free download.

The Jesus Storybook Bible Copyright © 2007 by Zondervan Text copyright © 2007 by Sally Lloyd-Jones Illustration copyright © 2007 by Jago Silver